


ALL DISTRICTS



ADDITIONAL STATE DETAILS

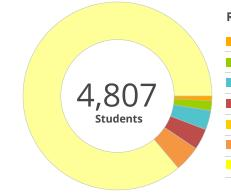




Superintendent: Larson, Jarod

BRANDON VALLEY

ALL DISTRICTS Grade Levels: KG-12

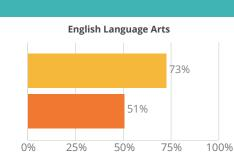


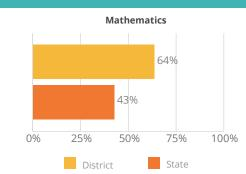
SCHOOL ENROLLMENT

Race/Ethnicity		Additional Services		
0.9%	Economically Disadvantaged	8.4%		
1.6%	English Learners	2.0%		
3.4%	Foster Care	0.5%		
3.5%	Homeless	0.2%		
0.1%	Migrant	0.0%		
4.5%	Military Connected	3.3%		
86.1%	Students with Disabilities 13.5%			
	1.6% 3.4% 3.5% 0.1% 4.5%	0.9%Economically Disadvantaged1.6%English Learners3.4%Foster Care3.5%Homeless0.1%Migrant4.5%Military Connected		



Administrators

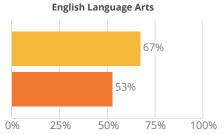


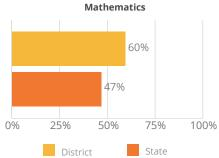


STUDENT PERFORMANCE

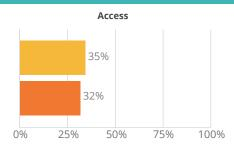
Science Science assessment data for school year 2021-22 will be published in January 2023.

STUDENT PROGRESS

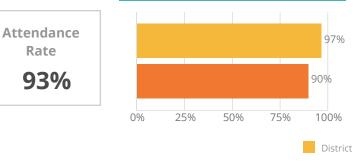




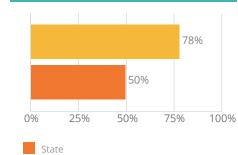
ENGLISH LEARNERS ON TRACK



HIGH SCHOOL COMPLETION



COLLEGE AND CAREER READINESS





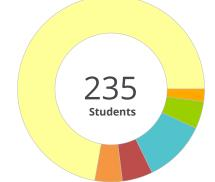


BRANDON VALLEY Grade Levels: KG-04

Principal: Tanya Palmer

SCHOOL ENROLLMENT

Race/Ethnicity		Additional Services			
American Indian/Alaska Native	2.1%	Economically Disadvantaged	12.8%	Teachers	
Asian	4.7%	English Learners	11.5%	16 72	
Black/African American	11.1%	Foster Care	1.2%	16.73	
Hispanic/Latino	5.1%	Homeless	0.0%		
Native Hawaiian/Pacific Islander	0.0%	Migrant	0.0%	Administrators	
Two or More Races	4.7%	Military Connected	2.0%	0.50	
White/Caucasian	72.3%	Students with Disabilities	13.6%	0.50	



English Language Arts

0%

0%

25%

25%

51%

50%

English Language Arts

75%

73%

75%

65%

53%

50%

67%

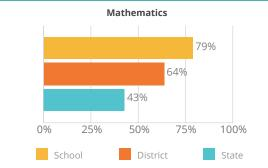
75%


DEPARTMENT OF EDUCATION

south dakota

ing. Leadership. Service.

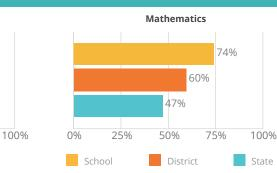
STUDENT PERFORMANCE





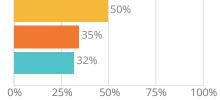
STUDENT PROGRESS

100%



OVERALL SCORE

ENGLISH LEARNERS ON TRACK Access



Attendance Rate 86% Overall school SPI scores will not be reported in the 2021-2022 public report card, however school support designations are shown at the top of the front page for each school. SPI scores were calculated and reported only in the private report card. Chronic Absenteeism Rate 15%